

No Bark Collar dogtra YS100



Dogtra Company 22912 Lockness Avenue Torrance, CA 90501 U.S.A. Tel) 310.534.0101 Fax) 310.534.9111 Toll Free) 1.888.811.9111

CONTENTS

· IN	TRODUCTION	14
· PR	ODUCT FEATURES	14
· PR ST	ODUCT SAFETY AND HEALTH ATEMENTS	15
· PA	CKAGE CONTENTS	16
· OP	ERATION	16
• FI7	TTING THE COLLAR	21
• MA	AINTENANCE	21
· SA	FETY PRECAUTIONS	22
· TR	OUBLESHOOTING	23
. w	ARRANTY AND REPAIR	23

INTRODUCTION

Congratulations on your purchase of the "Anti-bark collar" Model YS100.

This product has been specifically designed to prevent your dog from barking excessively. It automatically emits electrical stimulation in response to the dog's barking.

Instructions are included. Please read them thoroughly before useing your "Anti-bark collar".

PRODUCT FEATURES

- Easy to use
- Fits dog's of all sizes
- Small size $55 \times 35 \times 23$ (mm)
- Light weight 103 g
- User replaceable 6-volt alkaline or lithium battery

Alkaline Battery (6 volt)

• A544 ———	Eveready
------------	----------------------------

- PX28A Duracell
- 4LR44 IEC, JIS
- V4034PX Varta

Lithium Battery (6 volt)

• PX28A — Duracell

- Convenient dial that controls the on/off function and the seven intensity levels
- Waterproof
- Thirty day satisfaction guaranteed
- One year Warranty

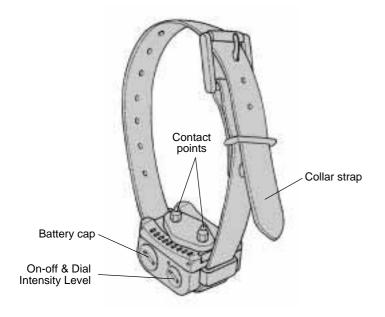
PRODUCT SAFETY AND HEALTH STATEMENTS

- 1. Dogtra collars use state-of-the-art micro-technology.
- 2. Dogtra collars are intended for the sole use for training dogs.
- 3. Do not attempt to test Dogtra collars on humans or other animals.
- 4. Dogs should be in good health during any e-collar training.
- 5. Dogtra collars are not intended for use on dogs weighing less than 5.5 kg or less than 6 months of age.
- 6. Discontinue use if signs of irritation begin to appear of the dog's skin around the neck caused by rubbing action of the contact points.

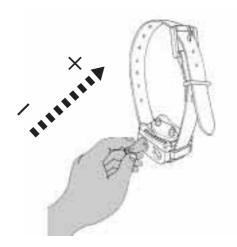
PACKAGE CONTENTS

- Anti-bark collar with collar strap
- Six-volt alkaline battery
- Extra set of long contact points for dogs with long or thick coats
- Operating instructions

OPERATION



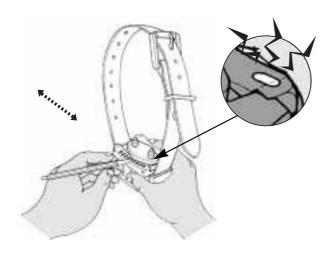
INSTALLING THE BATTERY



- 1) Use a coin to open the battery cap by inserting it in the slot and turning counterclockwise.
- 2) Insert the battery with the positive(+) end facing inside.
- 3) Close the battery cap in a clockwise direction.

IMPORTANT: Be sure the battery cap is closed tightly to prevent water from leaking inside.

TESTING THE ANTI-BARK COLLAR



- 1) Turn on the "Anti-bark collar" by turning the intensity dial clockwise and set it on level seven.
- 2) Test by scratching the rough surface of the collar (as shown in the diagram) using a fingernail or pen. When the light comes on, wait for two seconds, then repeat the same process once more.

SELECTING ON-OFF & INTENSITY LEVELS



- The dial on the collar is used to turn the "Anti-bark collar" on and off and for selecting the intensity level.
- To turn off the "Anti-bark collar", position as shown above.



- Level 1 is lowest and 7 is the highest.
- By turning the on/off dial clockwise with your thumbnail, stimulation intensity increases and by turning counter-clockwise, it decreases.

NOTICE:

- When first using the "Anti-bark collar", it is recommended that you start with the lowest level.
- If the dog continues to bark, gradually increase the intensity level.

CONTACT POINTS

- A long contact point set is included.
- The contact points must make good contact with the skin for the unit to function properly.

IMPORTANT: When screwing in the contact points, tighten by hand only.

FITTING THE COLLAR

- Tighten the collar around the dog's neck so that the points are in contact with the dog's skin.
- If the collar is too loose, the dog will not receive correction when it barks.
- Check the dog's neck daily for possible irritation caused by the contact points rubbing the skin.
- Do not leave the collar on for more than eight hours a day.

MAINTENANCE

- Periodically wash the "Anti-bark collar" with alcohol or detergent. Before washing, make sure that the battery cap is tightened.
- Dry thoroughly after washing.

SAFETY PRECAUTIONS

- Your YS100 is a valuable training aid when used correctly. Please read the information on operating the Anti-bark collar before putting it on your dog.
- To prevent skin irritation, the collar should not be worn more than eight hours at a time.
- Also, it is best to move the location of the contact points every few hours. To do this, take the collar off and then put it back on so that the contact points are in a different location on the neck.
- If skin irritation is found, wash the area and rinse with hydrogen peroxide. Apply an antibiotic ointment. Temporarily discontinue using the collar until the skin has healed.
- Use the right length of contact points. The collar comes installed with contact points that are best for the majority of dogs. Included in the package is a set of long contact points that are designed to penetrate long, thick hair.
- Proper collar strap tightness is extremely important.
 If the collar is too loose, it will not function properly and it may rub as the dog moves, causing irritation.

TROUBLESHOOTING

- If the "Anti-bark collar" doesn't appear to be working:
 - Adjust collar fit
 - Try using the longer probes
 - Replace the battery
 - Call Dogtra-Europe
 - +33 1 30 62 65 65

WARRANTY AND REPAIR

WARRANTY REPAIR

Dogtra-Europe provides the original purchaser a one year limited warranty on parts and labor from the date of original purchase. A sales receipt with purchase date will be required, as well as a brief note explaining the problem.

- The warranty does not cover failure resulting from damage, abuse or loss of parts.
- The warranty is void if the unit has been altered or an unauthorized person has attempted repair.

OUT OF WARRANTY REPAIR

- For repair work that is no longer covered by the warranty, the cost of repair will include parts, labor, and shipping. Please include a note explaining the problem. Be sure to include your name, address and phone number.

Repairs may be sent to either of the following address.

A self-addressed stamped envelope should be sent to :



Dogtra Company 22912 Lockness Avenue Torrance, CA 90501 U.S.A. Tel) 310.534.0101 Fax) 310.534.9111 Toll Free) 1.888.811.9111